

2 0 2 4 INVESTOR CONFERENCE

宏盛建設股份有限公司 HUNG SHENG CONSTRUCTION.,LTD.



Disclaimer statement



This information is for reference only, and it is not a complete description of the Company's operation. If the content involves predictive information, the Company doesn't imply, declare or guarantee the correctness or reliability of the content. The users should determine at their own risk.

Content



General Information

Financial Performance

Operational overview

Lease

Environmental Social Governance

Q & A

General Information



- Established 9th July, 1986
- Listed 12th February, 1996
- Capital NT\$4,742,279,000 so far
- Main operation

The company's main operations are commissioning construction factory to build residential buildings and commercial buildings for sale or lease businesses.

Financial Performance



> Profitability for the past two years

| List | Amount for 2023 | % | Amount from January to September for 2023 | % |
|--------------------------|-----------------|-----|---|-----|
| Operating Revenue | 2,553,116 | 100 | 970,664 | 100 |
| Operating Cost | 1,402,126 | 55 | 435,748 | 45 |
| Gross Profit | 1,150,990 | 45 | 534,916 | 55 |
| Operating Income | 676,461 | 26 | 157,640 | 16 |
| Profit before Tax | 603,396 | 23 | 28,365 | 3 |
| Profit after Tax | 520,871 | 20 | (878) | - |
| EPS | NT\$1.1 | | - | |

Unit: NTD thousands

Financial Performance



> Capital, EPS and dividend distribution in recent years

| Year | Capital | EPS | Dividend distribution |
|------|-----------|------|-------------------------|
| 2019 | 5,927,850 | 1.89 | Cash dividends NT\$0.5 |
| 2020 | 4,742,279 | 1.12 | Cash dividends NT\$1.0 |
| 2021 | 4,742,279 | 1.78 | Cash dividends NT\$1.2 |
| 2022 | 4,742,279 | 4.15 | Cash dividends NT\$1.75 |
| 2023 | 4,742,279 | 1.1 | Cash dividends NT\$1.0 |

Unit: NTD thousands

Operational Overview



Completed construction projects

| Region | Area | Peojects | Estimated revenue |
|-----------------|-----------------|----------|-------------------|
| | Tamsui District | 宏盛水悅 | 460 |
| New Taipei City | Tamsui District | 海上皇宮 | 1,683 |
| | Xizhi District | 宏盛心 | 3,500 |
| Total | | | 5,643 |

Unit: NTD million

PS. As of October 31, 2024.

Completed Construction Project



宏盛 水悅



Sec. 1, Xinshi 3rd Rd.,

Tamsui Dist., New Taipei City.

Site Area: Around 213,540 (sq ft)

Saleable households: 19 houses

Range of square feet:

640.62~ 2,562.48 (sq ft) (1~3 rooms)

Estimated revenue: \$460 million



Completed Construction Project



海上皇宮



Location:


Sec. 3, Binhai Rd., Tamsui Dist., New Taipei City.

Saleable households: 40 houses

Range of square feet:

3,167.51~ 4,982.6 (sq ft)

Estimated revenue: \$1,683 million





宏盛心



Location:

Xinxing Rd., Xizhi Dist.,

New Taipei City.


Site Area: Around 56,944(sq ft)

Planning households: 175

housesRange of square feet:

925.34~ 1,601.55 (sq ft)

Estimated revenue: \$3,500 million



Operational Overview



Ongoing construction projects(Doesn't exist yet)

| Region | Area | Project | Estimated revenue |
|-----------------|---------------------------|---|-------------------|
| New Taipei City | Xindian District | 宏盛 心中央 | 3,750 |
| Taipei City | Beitou District | Shi Pai (Jointly built and split the sell) | 7,066 |
| Taipei City | Zhongshan District | 宏盛 淬白 | 420 |
| Taipei City | Neihu District | 宏盛 掬白 | 2,300 |
| New Taipei City | Xinzhuang District | 蒲陽 富都心 | 250 |

Unit: NTD million



宏盛 心中央



Location:

Yangbei 2nd Road, Xindian District, New Taipei City.

Site Area: Around 39,149(sq ft)

Saleable households: 141 houses

Range of square feet:

854.16 and 1,494.78 (sq ft)

Estimated revenue: \$3,750 million

Completion year : Year of 2024, Q3





石牌 (Jointly built and split the sell)



Location:

Yumin 2nd Rd., Beitou Dist.,

Taipei City.

Site Area: Around 67,621(sq ft)

Planning households: 691

housesRange of square feet:

818.57~ 1,067.70 (sq ft)

Estimated revenue: \$7,066 million

Estimated completion year:

Year of 2026, Q3





宏盛 淬白



Location:

Longjiang Rd., Zhongshan Dist., Taipei City.

Site Area: Around 4,270.08(sq ft)

Planning households: 16 houses

Range of square feet:

569.440~ 1,103.290 (sq ft)

Estimated revenue: \$420 million

Estimated completion year:

Year of 2025, Q4





宏盛 掬白



Location:

Sec. 6, Minquan E. Rd., Neihu Dist., Taipei City

Site Area: Around 13,025.94(sq ft)

Planning households: 50 houses


Range of square feet:

1,103.29~ 2,028.63 (sq ft)

Estimated revenue: \$2,300 million

Estimated completion year:

Year of 2027, Q4





蒲陽 富都心



Location:

Intersection of Zhongyuan Road and Zhongfu Street, Xinzhuang Distrcit, New Taipei city

Site Area: Around 39,149(sq ft)

Saleable households: 12 houses


Range of square feet:

818.57 and 1,601.55 (sq ft)

Estimated revenue: \$250 million

Estimated completion year : Year of

2028, Q2



| Operational Overview



Cases in planning

| Region | Area | Project | Estimated revenue | Condition |
|-----------------|------------------|---------|-------------------|--|
| Taipei City | Nangang District | 玉成 | - | Urban Renewal Progress |
| New Taipei City | Tamsui District | 新五 | 6,500 | Building Permit Issue |
| New Taipei City | Xizhi District | 智2 | - | Applying for purchase National land |

Unit: NTD million



宏盛國際金融中心



Location:

Ln.168, Sec. 3, Nanjing E. Rd., Zhongshan Dist., Taipei City

Story:

1~2(part) \ 9~16 and 19~20

Compile occupancy statistics: 100%





宏盛 海洋都心三期



Location:

Sec. 3, Xinshi 5th Rd., Tamsui Dist., New Taipei City

Site Area: Around 170,832 (sq ft)

Planning households: 374 houses

Range of square feet:

640.62 ~ 2,491.3 (sq ft)

Compile occupancy statistics:

about 80%

PS. As of October 31, 2024.



Previous Corporate Governance Evaluation System



| Year | Range |
|------|--------|
| 2023 | 51~65% |
| 2022 | 36~50% |
| 2021 | 36~50% |

Climate Change Indicators & Goals



| Indicators | GHG Emissions | Low Carbon products & Service |
|--------------|--|--|
| Goal | The greenhouse gas inventory is expected to be completed in 2026 and completed in 2027 Verify. | Selection of building materials towards comprehensive environmental protection material. |
| 2023 results | Under planning | |



